
#### MONTHLY FINANCIALS

#### DECEMBER 2024

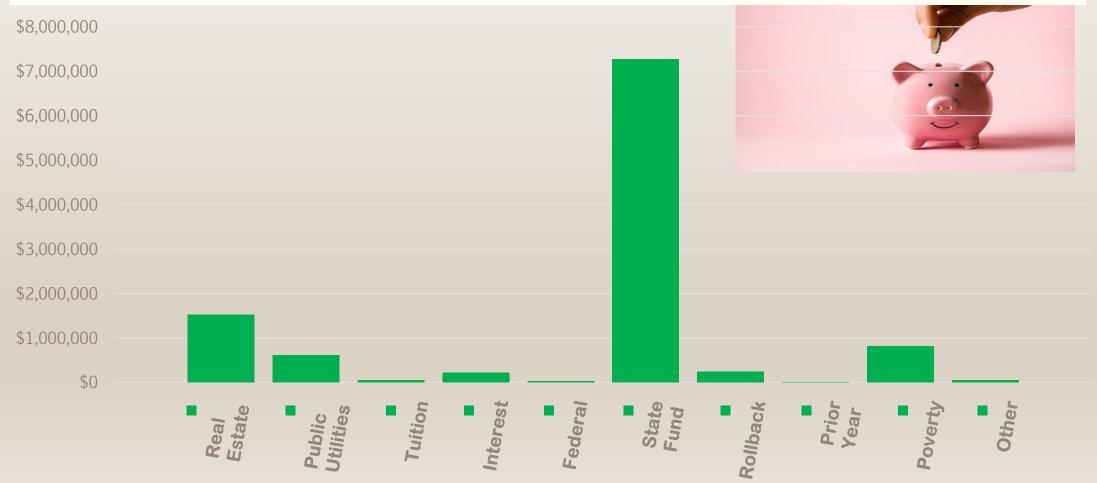
Kim Beckley, Treasurer



## GENERAL FUND REVENUES

Fiscal Year 2025 (6 months) total revenues are lower than budget: 47.43% (50%)

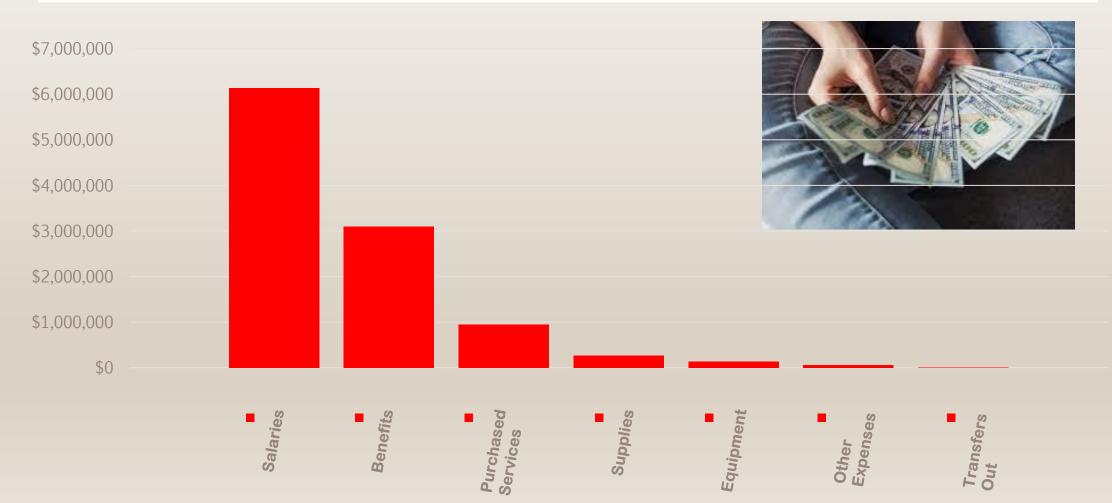
FY25 is up .39% over FY24; FY25 Interest \$225,240.42; Property tax revenue is historically higher in the second half of the fiscal year; Tax advances can be requested starting this month



#### **GENERAL FUND EXPENDITURES**

Fiscal Year 2025 (6 months) total expenditures are lower than budgeted: 47.3% (50%)

FY25 is up 2.41% over FY24; 85.6% of expenditures related to Salaries and Benefits



### **General Fund Fiscal Year 2025**



Total Revenues \$10,833,563

Total Expenses \$10,794,679

December Surplus/Deficit \$442,285

FY25 Surplus/Deficit \$38,884

> True Days Cash 121.21 days

#### STATE/FEDERAL PROGRAMS

Program	December Expenditures (waiting for reimbursement)
Early Childhood Education	\$ 17,096.27
IDEA-B Special Education	\$ 37,876.28
Title I	\$ 49,237.01
Title IV	\$ 28,025.00
Preschool Special Education	\$ 2,515.44
Title II	\$ 4,747.01
Title V	\$ 284.23
Total Reimbursements for December	\$139,781.24
National School Lunch Program for December	\$ 68,239.59

# Fund Balances as of 12/31/2024

General Fund (Fund 001) Special Revenue Fund (all other funds) Debt Service Fund (Fund 002) Permanent Improvement (Fund 003) Capital Projects Fund (004 – Bond) Enterprise Fund (Fund 006 & 009) Trust & Agency Fund (Fund 007 & 200) **Fund Balances** 

\$ 7,578,276.71

- \$ 290,090.05
- \$ 27,477.24
- \$ 510,732.34
- \$ 9,675.40
- \$ (120,645.64)
- \$ 72,407.71
- \$ 8,368,013.81